

### SIMPLE. INGENIOUS. STYLISH.

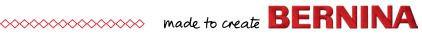
THE NEW 3 SERIES.












## YOU MADE IT YOURSELF? I DID INDEED!

#### REPORT FROM A YOUNG CREATIVE ...

Who better to judge the new 3 Series models than a young creative who loves sewing her own clothes and experimenting with fabrics and styles. DIY enthusiast and YouTuber Annika Victoria knows all the tricks for creating the looks she wants. She passes on her wide range of sewing tips and maker experiences to her large fan base through original videos, inspiring young DIYers around the world. When creating, she loves the advantages of the BERNINA 3 Series – small in size but high-quality, easy to operate, filled with innovative functions and extremely robust. It's time you tried one for yourself!



### "I know I have a new best friend with the B335."

#### ANNIKA VICTORIA, DIY LOVER AND YOUTUBER

Annika is young, talented, creative and crazy unique. The YouTuber from Sydney, Australia, knows exactly what her sewing fans want: uncomplicated patterns that are fun to sew. And, as her down-to-earth, you-can-do-it videos show, her BERNINA 335 is the go-to partner she can count on. She loves her BERNINA 3 Series. You will too!



### BERNINA 335 AND 325. YOUR NEW GO-TO MACHINES.

Being a sewist, a maker, a creator is serious business. When it's time to make, your creativity deserves the support of a great team. Meet the B 335 and B 325 machines. Small enough to fit into any sewing nook or cranny, yet powerful enough to stitch through your toughest materials and ideas. Plus, they look as good as they sew. They are after all, BERNINAs.

#### **OUALITY FROM TOP TO BOBBIN**

It's hard to improve on awesome, but we've found a way! Our 3 Series machines are full of the latest technology and robust, durable quality ensuring nothing stands in the way of your creativity. On the outside, the simple, user-friendly operation makes your maker life easy.

A bright modern LCD screen provides an overview of the function settings at all times. And the direct selection buttons allow quick access to all the functions.

### CREATIVE DIY FANS ... DI-WHY NOT?

Whether you want to sew your own clothes, make unique accessories or just repair something, the B 335 and B 325 are always at your side. You can sew all kinds of fabrics and expertly finish or embellish your projects with decorative stitches. However you express your creativity, your BERNINA will bring it to life.

#### **COMFORT COMES STANDARD**

The most frequently used functions are easily accessible right up front, for example the start/stop button for sewing without the foot control or the reverse sewing button. The position of the needle when you stop sewing is set using the needle stop up/down button – incredibly helpful when sewing corners. The pattern end and mirror image (B 335 only) features, useful when sewing decorative stitches, are also located here. And with the slide speed control, set the speed you want, up to 900 stitches per minute.

#### GOOD THINGS COME IN SMALL PACKAGES.

16 cm (6.3 inches) to the right of the needle is plenty of room for your ideas, but hardly any space in your sewing room. And the freearm makes manipulating closed items, such as sleeves or trouser legs, particularly easy and convenient.

#### **BERNINA FREE HAND SYSTEM (FHS)**

Raise or lower the presser foot while simultaneously lowering the feed dog – without having to take your hands off the fabric thanks to the BERNINA Free Hand System. The knee lever makes it possible! The FHS capability is built into the B 335 as standard with the knee lever optional. The FHS is not available on the B 325.

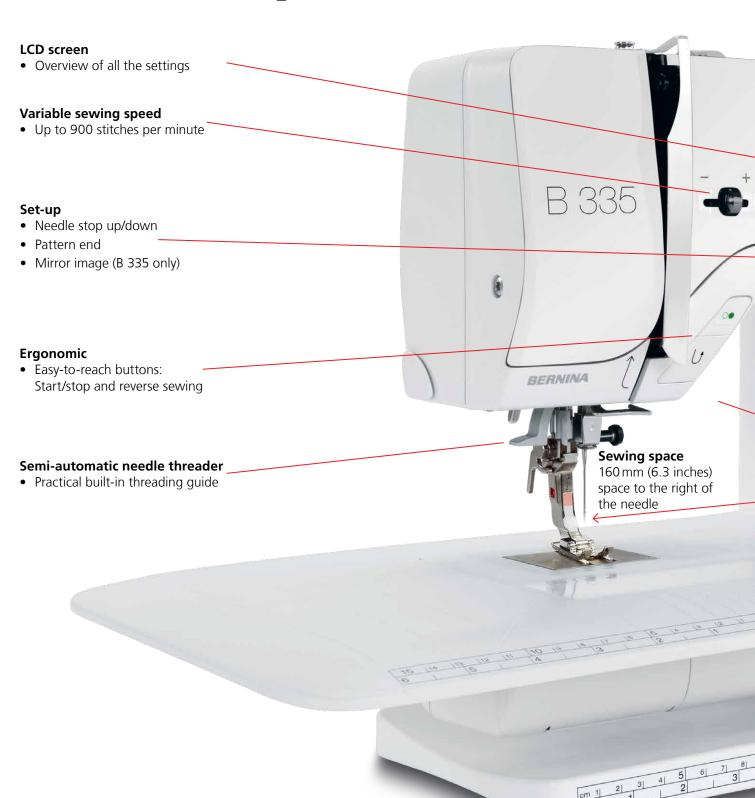
#### **NICE AND CONVENIENT**

The semi-automatic threader makes threading the needle simple and the bright LED sewing light lets you sew through the night. Direct selection buttons let you quickly and easily select the perfect stitch, which can conveniently be adjusted using the stitch width and length altering buttons. Individual stitch settings can then be saved in the memory, losing nothing. And usefully, you can monitor everything on the screen.


#### **ALL-ROUND EXCELLENCE**

With stitched lettering (sewing alphabet) and a large selection of decorative stitches, make your sewing projects as unique as you are. Save time with functions like the button sew-on program. Or find the space you need on the popular freearm extension table, which gives you more room around the presser foot and needle. The accessory package includes various presser foot soles; and the Buttonhole foot with slide #3A is included in the B 335 to sew automatic buttonholes. The 3 Series is easily upgraded with a wide range of optional accessories.

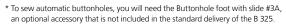
# STYLISH DESIGN, EASY TO UROBUST QUALITY.




### SE,



General Information	B 325	B 335
Hook system	СВ	СВ
Maximum sewing speed (stitches per minute)	900	900
Sewing space to the right of the needle	160 mm / 6.3 inches	160 mm / 6.3 inches
LCD screen	· ·	✓
LED sewing light	8 LEDs	8 LEDs
Maximum stitch width	5.5mm	5.5 mm
Maximum stitch length	5mm	5mm
Needle positions	9	9
Number of spool holders	2	2
Semi-automatic needle threader	✓	✓
Manual thread cutter	3	3
Reverse sewing	✓	✓
Start/stop button	✓	✓
Slide speed control	<b>✓</b>	✓
Needle stop up/down	·	✓
Bobbin winding while sewing	·	✓
Weight of machine	8kg / 17.6lbs	8 kg / 17.6 lbs
Sewing	B 325	B 335
Memory (long-term)	V V	√ ×
Mirror image		· · · · · · · · · · · · · · · · · · ·
Pattern end		· · · · · · · · · · · · · · · · · · ·
Sewing alphabets	1	2
Total number of stitch patterns (incl. alphabet)	97	221
Utility stitches	15	20
Decorative stitches	23	91
Cross-stitch stitches	3	4
Quilting stitches	3	12
Buttonholes (incl. eyelets) total	1	5
Manual multi-step buttonhole	· ·	
Automatic buttonhole length measuring system	<b>√</b> *	<b>√</b>
Automatic buttonhole  Automatic buttonhole	√*	· · · · · · · · · · · · · · · · · · ·
Button sew-on program		· · · · · · · · · · · · · · · · · · ·
Darning program		· · · · · · · · · · · · · · · · · · ·
		-
Standard Accessories	B 325	B 335
Presser feet/soles included	5	6
Reverse pattern sole #1	<b>✓</b>	✓
Overlock sole #2	<b>√</b>	✓
Buttonhole foot with slide #3A	*	✓
Buttonhole sole #3	✓	
Zipper sole #4	✓	✓
Blindstitch sole #5	✓	✓
Open embroidery foot #20		✓
BERNINA Free Hand System (FHS)		✓
Knee lifter for FHS		optional
BERNINA slide-on freearm extension table	✓	✓
BERNINA Foot control	✓	✓
Accessory case	<b>✓</b>	✓



We reserve the right to make changes to machine features, equipment and design. Additional information is available at your local BERNINA store.











made to create BERNINA



River City Sewing Machine Centre 7/308 New Cleveland Road Tingalpa Q 4173 Ph: 07 3393 5575

rivercitysewing.com.au